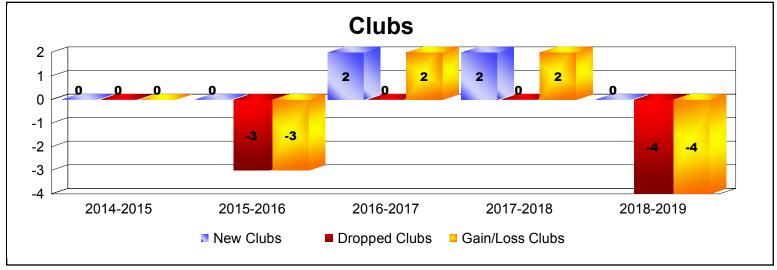
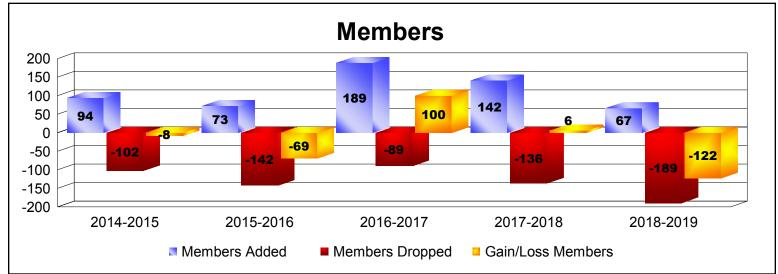
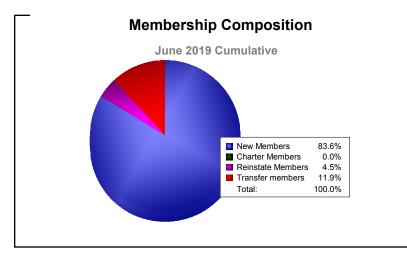
District 14 N

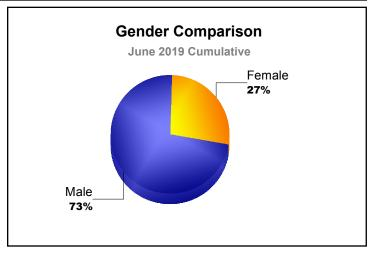
As of June 2019 Cumulative

Year	New Clubs	Dropped Clubs	Gain/ Loss Clubs	New Members	Charter Members	Reinstate Members	Transfer Members	Total Member Added	Total Members Dropped	Gain/ Loss Members
2014-2015	0	0	0	87	1	5	1	94	-102	-8
2015-2016	0	-3	-3	70	0	2	1	73	-142	-69
2016-2017	2	0	2	111	77	0	1	189	-89	100
2017-2018	2	0	2	89	42	4	7	142	-136	6
2018-2019	0	-4	-4	56	0	3	8	67	-189	-122
Average	1	-1	-1	83	24	3	4	113	-132	-19









MBR0065 Page 1 of 1 10/3/2019 3:11:17PM